


E-BIKES FOR DAILY USE ENGINEERED IN GERMANY

# KALKHOFF -100 YEARS OF INNOVATION THE ANNIVERSARY ASSORTMENT









# E-TREKKING

Keep going when you run out of road. Feel the wind in your face, without having to battle against it. Going uphill is a breeze, and you can fly down hills. Kalkhoff e-trekking bikes take freedom to a new level. Above all else, however, they just make cycling great fun. The geometry of the wheels is perfectly suitable for everyday use, but it also puts off-road performance in a class of its own. Convenience and comfort combined. Dynamic and powerful. Stylish and sporty. Bikes you'll want to stay on for an extra few miles, simply because you don't want to get off yet. TREKKING

# ENDEAVOUR 7





Enjoy absolute freedom. On the road. On the trail. Simply everywhere. The ENDEAVOUR 7 is a bike that can do everything. And most importantly, it's a bike that wants it all. The new premium e-bike in the Endeavour series cuts a fine figure at the morning race against the traffic, as well as on a spontaneous ride out after work. And the extended river bike tour is just as much fun as the exciting mini adventure at the weekend. Sporty in performance and stylish in appearance, our top e-trekking model is a bike for all occasions - both geared for leisure and work.





### ENDEAVOUR 7.B PURE

- Bosch PowerTube Li-Ion 36 V / 17,4 Ah (625 Wh\*)
- Range up to 125 km\*\*

An eye catcher and a wonder of technology, all rolled into one. The Endeavour 7.B Pure features a streamlined look and equipment that is covered down to the last detail. A carbon rigid fork, an uncluttered cockpit with integrated hydraulic brakes, the Supernova Mini2 Pro headlight with high and low beam as well as the new 4th generation Bosch Performance Line CX drive all add up to a pure cycling experience. A bike that offers peak performance, on the boulevard or out on the hills.

#### FRAME DESIGNS









 Values in watt-hours are approximate
At the lowest assistance level, under optimum conditions and with a fully charged battery of the highest capacity and in mint condition.

Magicblack/ Jetgrey matt

Diamondblack/ Techgreen glossy

# ENDEAVOUR 7





# **ENDEAVOUR 7.B EXCITE 45**

- Bosch PowerTube Li-Ion 36 V / 17,4 Ah (625 Wh\*)
- Range up to 110 km\*\*

Feel the speed: a motto that applies to the Endeavour 7.B Excite45 more than any other Kalkhoff bike. Equipped with the 4th generation Bosch Speed drive for comfortable yet powerful support up to 45 km/h. Includes Supernova M99 Mini Pro headlight with high and low beam, as well as the widely adjustable Suntour Mobie45 air suspension fork. The S-Pedelec for anyone who wants to be able to laugh through headwinds.



# **ENDEAVOUR 7.B BELT**

- Bosch PowerTube Li-Ion 36 V / 17,4 Ah (625 Wh\*)
- Range up to 125 km\*\*

Driving forward into the future. Clean, easy to care for and attractive. The stepless Enviolo trekking gear hub and low-maintenance, quiet Gates belt drive means the Endeavour 7.B Belt is ahead of its time. The dynamic equipment also includes the new 4th generation Bosch Performance Line CX drive. Fully integrated, of course.



# **ENDEAVOUR 7.B EXCITE**

- Bosch PowerTube Li-Ion 36 V / 17,4 Ah (625 Wh\*)
- Range up to 125 km\*\*

Pure freedom. Anywhere and anytime. With its topquality equipment, the Endeavour 7.B Excite marks the new premium level in the Endeavour e-trekking family. Equipped with the 4th generation Bosch Performance Line CX drive, DT Swiss 1950 Hybrid tyres and an uncluttered cockpit with integrated hydraulic brakes. An extraordinarily dynamic bike that can handle any obstacle - on and off the road

BOSCH PerformanceLineSpeed





Magicblack, Jetgrey/ Jetgrey matt Sydneyblue matt

Trapezium

Diamond

Magicblack/ Magicblack/ Jetgrey matt Winered matt

PerformanceLineCX

BOSCH









matt

Magicblack/ Diamondblack/ Jetgrey matt Moccabrown

Diamon

Trapezium





### ENDEAVOUR 7.B ADVANCE

- Bosch PowerTube Li-Ion 36 V / 17,4 Ah (625 Wh\*)
- Range up to 125 km\*\*

The all-rounder among e-trekking bikes. The Endeavour 7.B Advance relies on a finely tuned mix of high-quality components to playfully conquer all obstacles in its path. Equipped with the new 4th generation Bosch Performance Line CX drive and the sporty 12-speed Shimano SLX shifter for an extra boost.



# ENDEAVOUR 7.B MOVE

- Bosch PowerTube Li-Ion 36 V / 17,4 Ah (625 Wh\*)
- Range up to 125 km\*\*

The bike for every occasion. The Endeavour 7.B Move is the entry-level bike for our top e-trekking class. Equipped with the new 4th generation Bosch Performance Line CX drive and integrated 625 Wh Bosch PowerTube battery. And it also has full off-road capability thanks to the robust Suntour Mobie suspension fork with a quick-release axle.

BOSCH PerformanceLineCX



Magicblack/ Magi Jetgrey matt Star

Magicblack/ Starwhite glossy



PerformanceLineCX

BOSCH



Magicblack/ Diamondblack/ Jetgrey matt Integralegreen matt



\* Values in watt-hours are approximate

\*\* At the lowest assistance level, under optimum conditions and with a fully charged battery of the highest capacity and in mint condition.

29

TREKKING

# ENDEAVOUR 5





Pure freedom on any terrain. The ENDEAVOUR 5 is the perfect choice for all biking adventures. Whether you're riding to the office or on a weekend tour, whether you're a fair weather rider or commute all year round. Stylish, fully integrated and superbly equipped, this Kalkhoff bike makes every mile a pleasure - whatever the circumstances. Because there is also freedom when it comes to choosing the right model, thanks to attractive feature packages, individual motor options and a whole array of stylish design variants.





### ENDEAVOUR 5.B ADVANCE

- Bosch PowerTube Li-Ion 36 V / 17,4 Ah (625 Wh\*)
- Range up to 150 km\*\*

From asphalt to gravel, city to countryside - the Endeavour 5.B Advance is the e-trekking bike for any situation. With a powerful Bosch Performance G3 drive and an integrated 625 Wh Bosch PowerTube battery for the most demanding requirements. And this all-round talent is also excellent value for money.

#### FRAME DESIGNS





\* Values in watt-hours are approximate \*\* At the lowest assistance level, under optimum conditions and with a fully charged battery of the highest capacity and in mint condition.

Torontogrey matt

Smokesilver/ Diamondblack/ Diamondblack Starwhite glossy

31

glossy

# ENDEAVOUR 5





# **ENDEAVOUR 5.S ADVANCE**

- Integrated Li-Ion 36V / 15 Ah (540 Wh\*)
- Range up to 110 km\*\*

From asphalt to gravel, city to countryside. The Endeavour 5.S Advance is the complete all-rounder among e-bikes. With a compact Shimano E7000 drive and 540 Wh battery for the most demanding requirements. Includes top equipment that is great value for money thanks to the Advance package.





Torontogrey

matt





Diamondblack/

Smokesilver Diamondblack Starwhite glossy glossy



Diamond

Trapezium



# **ENDEAVOUR 5.B MOVE**

- Bosch PowerTube Li-Ion 36 V / 17,4 Ah (625 Wh\*)
- Range up to 150 km\*\*

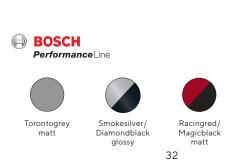
The entry-level bike for upscale e-trekking. With its powerful Bosch Performance G3 drive and integrated 625 Wh Bosch PowerTube battery, the Endeavour 5.B Move is ready to take on any challenge - whether on the commute to the office or on tour at the weekend. Includes ingenious details like the easy to read Bosch Intuvia LCD display and the bright 50 lux Herrmans LED headlight.



# **ENDEAVOUR 5.5 MOVE**

- Integrated Li-Ion 36V / 15 Ah (540 Wh\*)
- Range up to 110 km\*\*

The all-round talent for any terrain. The Endeavour 5.S Move is incredibly versatile - equally at home on the commute to the office or touring at the weekend. Comfortable. Stylish. Affordably priced. With a perfectly integrated Shimano E7000 drive and 540 Wh battery for extra cycling freedom.











Trapezium

Torontogrey Smokesilver/ matt Diamondblack glossy

Racingred/ Magicblack matt

Wave

Diamond

- \* Values in watt-hours are approximate
- \*\* At the lowest assistance level, under optimum conditions and with a fully charged battery of the highest capacity and in mint condition.





# **ENDEAVOUR 5.B MOVE 45**

- Bosch PowerTube Li-Ion 36 V / 17,4 Ah (625 Wh\*)
- Range up to 90 km\*\*

Incredibly fast, powerful and agile. The Endeavour 5.B Move 45 is the attractive entry-level model in the S-Pedelec category with the Bosch Performance Speed drive system including an integrated 625 Wh Bosch PowerTube battery and plenty of ingenious details. Ideal for speed-loving commuters who want to leave traffic jams behind them.



# ENDEAVOUR 5. B XXI

- Bosch PowerTube Li-Ion 36 V / 17,4 Ah (625 Wh\*)
- Range up to 150 km\*\*

Extra robust, extra strong, extra attractive. The Endeavour 5.B XXL is the perfect e-bike to build your everyday fitness. With a powerful 65 Nm Bosch Performance drive, XXL wheels with a double-wall hollow section rim and reinforced spokes, as well as powerful Shimano 4-piston disc brakes. Can support a maximum total weight of 170 kg.



# ENDEAVOUR 5.S XXL

- Integrated Li-Ion 36V / 15 Ah (540 Wh\*)
- Range up to 110 km\*\*

Relaxed and efficient cycling. The Endeavour 5.S XXL covers the distance in no time. The powerful 70 Nm Shimano E8000 drive ensures an amazing riding experience on any terrain. Can support a maximum total weight of 170 kg.





Torontogrey

matt





matt

Smokesilver/ Diamondblack glossy



Diamond

Torontogrey matt

BOSCH

**Performance**Line

Smokesilver/ Diamondblack



Diamond Trapezium Wave



matt



Diamondblack

glossy

Naviblue/ Magicblack matt

Diamond

Trapezium

Wave

glossy

33

matt

TREKKING

# ENDEAVOUR 3





Focused on the essentials, reliable, powerful. The ENDEAVOUR 3 is the perfect bike for stepping into the world of integrated e-trekking bikes. Its motto is excellent features and top quality at an affordable price. With its stylish integrated drive and linear design features, this on-road e-bike can be used in many different ways - be it on long rides or the daily commute. The perfect Kalkhoff bike for anyone who wants to be healthy, environmentally conscious and look good on the road.





### ENDEAVOUR 3.C ADVANCE

- Continental Integrated Li-Ion 48V / 14 Ah (660 Wh\*)
- Range up to 210 km\*\*

Sporty yet stylish. The new Endeavour 3.C Advance is the powerful e-trekking bike with a twist. Featuring upscale equipment with the Shimano Deore shifter set, a clean look and a Continental Prime drive that is elegantly integrated into the design. Includes a 660 Wh downtube battery to extend your range and give you a boost throughout your ride.

#### FRAME DESIGNS







- \* Values in watt-hours are approximate
- \*\* At the lowest assistance level, under optimum conditions and with a fully charged battery of the highest capacity and in mint condition.

Values in watt-hours are approximate \*\* At the lowest assistance level, under optimum conditions and with a fully charged battery of the highest capacity and in mint condition





# **ENDEAVOUR 3.B ADVANCE**

- Bosch PowerTube Li-Ion 36 V / 13,4 Ah (500 Wh\*)
- Range up to 120 km\*\*

Integrated design is key. Powerful support and enjoyable handling thanks to the Bosch Performance Line motor, a clean look thanks to the elegant Kalkhoff frame design. Just two of the many features that elevate the e-bike experience with the Endeavour 3.B Advance to a new level, making it the ideal bike for commuters and city cyclists with high standards who are looking for something special.





Smokesilver glossy

Winered

matt

Diamond Trapezium A

Wave





# **ENDEAVOUR 3.B MOVE**

- Bosch PowerTube Li-Ion 36 V / 13,4 Ah (500 Wh\*), 11 Ah (400 Wh\*)
- Range up to 120 km\*\*

A healthy, environmentally-friendly and stylish way to reach your destination. Its integrated Bosch Performance Line drive and clean look make the Endeavour 3.B Move the perfect introduction to the world of integrated e-trekking bikes. Ideal for commuters and city cyclists who are looking for a pedelec with a twist that can handle everyday life. And also excellent value for money.





# ENDEAVOUR 3.C MOVE

- Continental Integrated Li-Ion 48V / 14 Ah (660 Wh\*)
- Range up to 210 km\*\*

The introduction to the world of integrated e-trekking bikes. The Endeavour 3.C Move with its Continental Prime drive with a 660 Wh downtube battery elevates the e-bike experience to a new level. The focus is on powerful support and enjoyable handling, with a greater range and excellent value for money thanks to the Move equipment option.



A

Wave



matt

Smokesilver Techgreen glossy








TREKKING

# ENDEAVOUR 1





Entry level mode and, at the same time, the e-bike of choice. The ENDEAVOUR 1 is our versatile entry-level category in e-trekking and handles the daily challenges on the saddle with flying colours. The motto is performance at the best price. We take versatility literally: with an external battery, two rechargeable battery options and three different frame shapes, the Endeavour 1 pedelecs are the bikes guaranteed to get you around every day.





### ENDEAVOUR 1.B MOVE

- Bosch PowerTube Li-Ion 36 V / 13,4 Ah (500 Wh\*), 11 Ah (400 Wh\*)
- Range up to 120 km\*\*

The entry-level bike for e-trekking. The Endeavour 1.B Move is the perfect e-bike for touring and city cyclists who want to broaden their experiences. With versatile equipment options and Bosch Performance Line drive so you can take on any terrain. And also excellent value for money.

#### FRAME DESIGNS

matt









- \* Values in watt-hours are approximate
- \*\* At the lowest assistance level, under optimum conditions and with a fully charged battery of the highest capacity and in mint condition.

TREKKING

# ENTICE 7





Imagine you're on tour and the miles are just flying by. Effortless, but still exhilarating. Comfortable, yet sporty. You can experience that very feeling with the new Entice 7. A bike that turns every trip into an exciting adventure. Perfectly suited for off-road use, no gravel track is too bumpy, no ascent too difficult and no descent too steep for this Kalkhoff bike. The new SUV in our range impresses with strong features and an even better look. Dynamic, high-torque, composed. Making both everyday commutes and lengthier trekking tours an unforgettable experience.





### ENTICE 7.B EXCITE

- Bosch PowerTube Li-Ion 36 V / 17,4 Ah (625 Wh\*)
- Range up to 125 km\*\*

The premium class of e-trekking off-road bikes. The Entice 7.B Excite is the new top level of the Entice E-Crossover family. With the 4th generation powerful Bosch Performance Line CX drive, our premium SUV can handle any kind of touring. Includes Excite equipment for ultimate Kalkhoff quality.

#### FRAME DESIGNS





Moonstonegrey/

Magicblack matt



 Values in watt-hours are approximate
At the lowest assistance level, under optimum conditions and with a fully charged battery of the highest capacity and in mint condition.

Urbangreen/ Magicblack matt

43

TREKKING

# ENTICE 7





### ENTICE 7.B ADVANCE

- Bosch PowerTube Li-Ion 36 V / 17,4 Ah (625 Wh\*)
- Range up to 125 km\*\*

The SUV bike for special adventures. The Entice 7.B Advance fulfils your every desire on tour. With the new 4th generation Bosch Performance Line CX drive and a sporty 12-speed SRAM Eagle shifter. Excellent value for money thanks to the Advance equipment.

#### FRAME DESIGNS









Topasblue/ Magicblack matt





### ENTICE 7.B MOVE

- Bosch PowerTube Li-Ion 36 V / 17,4 Ah (625 Wh\*)
- Range up to 125 km\*\*

The entry-level bike for upscale e-trekking. The Entice 7.B Move is the ideal bike for touring cyclists who want even more. With the new 4th generation Bosch Performance Line CX drive and an integrated 625 Wh Bosch PowerTube battery for an extra boost and even more off-road cycling fun.

#### FRAME DESIGNS







 Values in watt-hours are approximate
At the lowest assistance level, under optimum conditions and with a fully charged battery of the highest capacity and in mint condition.

Magicblack/ Integralegreen matt

45

Moonstonegrey/ Magicblack matt TREKKING

# ENTICE 5





Just head off and enjoy the freedom. This is a natural need that comes with the Entice 5. Our off-road e-trekking bike, which is both sporty and suitable for the daily commute, is just as well suited to everyday use in hectic city traffic as it is on lonely gravel paths. It can handle even more demanding routes with ease thanks to its SUV-like appearance. Comfortable. Safe. Sporty. With Kalkhoff's characteristic design language and fully integrated battery - it is the versatile all-rounder injecting more fun into everyday cycling.





### ENTICE 5.B EXCITE

- Bosch PowerTube Li-Ion 36 V / 17,4 Ah (625 Wh\*)
- Range up to 150 km\*\*

E-trekking in a class of its own thanks to extra-strong components. The ENTICE 5.B Excite is in the premier league of trekking off-road e-bikes. Equipped with the new Bosch Performance Line drive and integrated 625 Wh Bosch PowerTube battery. Features high-quality components such as the exclusive handlebar/stem unit with integrated cables, pannier rack and mudguards. For anyone who wants to get more out of touring.

#### FRAME DESIGNS

Firered/

Magicblack

matt



Volcanogrey

matt





- \* Values in watt-hours are approximate
- \*\* At the lowest assistance level, under optimum conditions and with a fully charged battery of the highest capacity and in mint condition.

47

Values in watt-hours are approximate \*\* At the lowest assistance level, under optimum conditions and with a fully charged battery of the highest capacity and in mint condition.





# ENTICE 5.B XXL

- Bosch PowerTube Li-Ion 36 V / 17,4 Ah (625 Wh\*)
- Range up to 150 km\*\*

Extra robust, extra strong, extra off-road capability. The Entice 5.B XXL is the trekking crossover that is fully-equipped for touring. Includes XXL wheels with a double-wall hollow section rim, powerful Shimano 4-piston disc brakes, pannier rack and mudguards. Can support a maximum total weight of 170 kg.



# **ENTICE 5.B ADVANCE**

- Bosch PowerTube Li-Ion 36 V / 17,4 Ah (625 Wh\*)
- Range up to 150 km\*\*

Our trekking crossover that is fully equipped for everyday cycling. Thanks to the powerful Bosch Performance drive and integrated 625 Wh Bosch PowerTube battery, the Entice 5.B Advance can handle any obstacle. Includes pannier rack and mudguards for touring experts - and anyone who wants to become one



# **ENTICE 5.B MOVE**

- Bosch PowerTube Li-Ion 36 V / 17,4 Ah (625 Wh\*)
- Range up to 150 km\*\*

The introduction to sporty e-bike touring. The Entice 5.B Move boasts comprehensive equipment and an even stronger design - innovative, elegant and streamlined. With a powerful Bosch Performance drive and an integrated 625 Wh Bosch PowerTube battery. Includes a touring set-up with pannier rack and mudguards. The bike for anyone looking for a sporty, fit and healthy way to travel. And also excellent value for money.





Deepskyblue matt

Sandbeige/ Magicblack matt



Trapezium

AA

Wave



matt

Magicblack Topasblue/ Magicblack matt









Urbangreen Moonstonegrey/ matt Magicblack







matt

TREKKING

# ENTICE 3





Gravel instead of tarmac. Forest instead of urban jungle. You experience perfect freedom in the saddle whenever you can push yourself beyond your limits. The ENTICE 3 is just the thing for it: thanks to clever technology, our new addition to the Entice Adventure family is the ideal companion for sporty off-road e-trekking novices. This versatile bike handles day-to-day rides just as well as trips out into the countryside. And this model is also perfect for fitness and touring riders.





### ENTICE 3.B MOVE

- Bosch PowerTube Li-Ion 36 V / 13,4 Ah (500 Wh\*), 11 Ah (400 Wh\*)
- Range up to 120 km\*\*

The entry-level bike for off-road e-trekking. The Entice 3.B Move is the ideal e-bike for anyone who wants to experience nature. Provides powerful support and enjoyable handling thanks to the Bosch Performance Line motor and hydraulic Shimano MT200 disc brakes. A bike for all occasions – on or off road.

#### FRAME DESIGNS

Phantomgrey

matt



Techgreen

glossy





- \* Values in watt-hours are approximate
- \*\* At the lowest assistance level, under optimum conditions and with a fully charged battery of the highest capacity and in mint condition.

51





# E-CITY

Traffic jams are a thing of the past. Simply drifting along with the traffic. Effortless, stress-free and sustainable. All in keeping with the spirit of new, contemporary and, above all, clean mobility. Our Kalkhoff e-city models are designed for anyone who wants to experience the pure pleasure of riding around in the densest of urban jungles. Bikes on which even a hectic Monday morning feels like a relaxed Friday afternoon thanks to their e-assistance. Kalkhoff e-city - a name that is synonymous with confident, stress-free fun riding around the city and the countryside. Welcome to the mobility of the future!

# IMAGE 5

CITY





Hop on the saddle, get on the road and leave everyday life behind you. Effortlessly glide past traffic jams; sustainable and stylish. The IMAGE 5 makes that a reality. Built in the characteristic northern German minimalist Kalkhoff design, this beautifully shaped and fully integrated comfort pedelec combines everything a modern city e-bike needs. Its compact yet attractive drive, clever design and numerous optional features for all target groups make it the perfect bike for anyone who wants to experience urban mobility in a completely new way.





### IMAGE 5.B EXCITE

- Bosch PowerTube Li-Ion 36 V / 17,4 Ah (625 Wh\*)
- Range up to 150 km\*\*

Swap stress for cycling freedom! The powerful 65 Nm Bosch Performance motor, the stepless Enviolo trekking gear hub and the low-maintenance Gates belt drive make the Image 5.B Excite the perfect companion in the urban jungle.

#### FRAME DESIGNS







- \* Values in watt-hours are approximate \*\* At the lowest assistance level, under optimum
- conditions and with a fully charged battery of the highest capacity and in mint condition.

57

Magicblack

matt

matt

IMAGE 5

CITY





# IMAGE 5.B BELT

- Bosch PowerTube Li-Ion 36 V / 17,4 Ah (625 Wh\*)
- Range up to 150 km\*\*

Urban elegance - the Image 5.B Belt is the ideal companion in the city. Elegantly integrated. Low maintenance. Quiet. With a powerful 60 Nm Bosch Performance motor and low-maintenance belt drive. For a wonderfully comfortable ride and carefree cruising in any situation.



# IMAGE 5.S BELT

- Integrated Li-Ion 36V / 15 Ah (540 Wh\*)
- Range up to 200 km\*\*

Urban elegance - the Image 5.S Belt is the stylish companion with a twist in the city. Elegantly integrated. Low maintenance. Quiet. With a gentle yet powerful Shimano E6100 trekking motor and a lowmaintenance belt drive. For a wonderfully comfortable ride and carefree cruising in any situation.



# IMAGE 5.B XXL

- Bosch PowerTube Li-Ion 36 V / 17,4 Ah (625 Wh\*)
- Range up to 150 km\*\*

Your comfortable companion for every road surface. With its deep step-through, upright design and powerful 60 Nm Bosch Performance drive, the Image 5.B XXL is simply the most comfortable e-bike possible. Thanks to XXL wheels with a double-wall hollow section rim and reinforced spokes, it can support a maximum total weight of 170 kg.

# BOSCH **Performance**Line





Atlasgrey Magicblack glossy matt



Diamond

Trapezium

Wave

A



matt



Atlasgrey Starwhite/ Magicblack glossy







Atlasgrey matt

Wasabigreen/ Magicblack matt



58

- \* Values in watt-hours are approximate
- \*\* At the lowest assistance level, under optimum conditions and with a fully charged battery of the highest capacity and in mint condition.





# IMAGE 5.S XXL

- Integrated Li-Ion 36V / 15 Ah (540 Wh\*)
- Range up to 200 km\*\*

Your comfortable companion for every road surface. With its deep step-through and sensitive Shimano E6100 trekking drive, the Image 5.S XXL is simply the most comfortable e-bike possible. Thanks to XXL wheels with a double-wall hollow section rim and reinforced spokes, this Kalkhoff bike can support a maximum total weight of 170 kg.



# IMAGE 5.S EXCITE

- Integrated Li-Ion 36V / 15 Ah (540 Wh\*)
- Range up to 200 km\*\*

Swap stress for cycling freedom! The powerful Shimano E6100 trekking motor, the stepless Enviolo trekking gear hub and the low-maintenance Gates belt drive make the Image 5.S Excite the perfect companion in the urban jungle.



# **IMAGE 5.B ADVANCE**

- Bosch PowerTube Li-Ion 36 V / 17,4 Ah (625 Wh\*)
- Range up to 150 km\*\*

Fully integrated. Comfortable. And perfectly equipped to handle everyday challenges thanks to the powerful 60 Nm Bosch performance drive. The Image 5.B Advance is designed for anyone looking for the perfect blend of comfort and appearance. Includes high-quality Advance equipment.





Atlasgrey

matt



Wasabigreen/ Magicblack matt



A

Wave

Atlasgrey

matt

STA

Pecanbrown Magicblack matt

**E6**100







Diamond Trapezium Wave

IMAGE 5

CITY





# IMAGE 5.S ADVANCE

- Integrated Li-Ion 36V / 15 Ah (540 Wh\*)
- Range up to 200 km\*\*

Fully integrated. Comfortable. And perfectly equipped to handle everyday challenges thanks to the powerful Shimano E6100 trekking drive. The Image 5.S Advance is designed for anyone looking for the perfect blend of comfort and appearance. Includes high-quality Advance equipment.



# IMAGE 5.B MOVE

- Bosch PowerTube Li-Ion 36 V / 17,4 Ah (625 Wh\*)
- Range up to 175 km\*\*

An attractive solution to city travel – the Image 5.B Move is the perfect introduction to relaxed urban mobility. With a versatile Bosch Active Line Plus drive, 625 Wh PowerTube battery and easy to read Bosch Intuvia LCD display. Elegantly integrated, comfortable and style-conscious.



# IMAGE 5.S MOVE

- Integrated Li-Ion 36V / 15 Ah (540 Wh\*)
- Range up to 200 km\*\*

With this bike you cut a fine figure on any cycle path. With its stylish design and lightweight Shimano Steps E6100 drive with 540 Wh battery and easy-to-read LCD display, the Image 5.S Move embodies the e-mobility of the future. Ideal for all city cyclists and those who want to become one.

#### 



matt

Pacificblue/ Magicblack matt



Trapezium

Wave

BOSCH

ActiveLinePlus

Atlasgrey matt Magicblack matt











Winered/ Magicblack matt



60

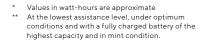
# IMAGE 3

CITY





Comfortable, sporty, freedom-loving. Admittedly: Not an easy balancing act - but one that the IMAGE 3 overcomes with courage. Be it a spontaneous ride to get some bread or an extended riverside bike tour - with this bike, everything is just great fun. No wonder because the new kid in the Kalkhoff portfolio bridges the gap between the modern e-City bike and the sporty all-rounder like no other in our range with its exclusive accessories. The ideal introduction to the concept of e-mobility for anyone wanting to experience the pure freedom of cycling.







# IMAGE 3.C ADVANCE

- Continental Integrated Li-Ion 48V / 14 Ah (660 Wh\*)
- Range up to 210 km\*\*

Welcome to relaxed urban mobility The Image 3.C Advance flies through the city thanks to its powerful yet quiet Continental Prime motor. With an integrated 660 Wh downtube battery and Gates belt drive for greater range and extra comfort. A bike that bridges the gap between comfortable cycling and sporty requirements like nothing before.





glossy

Fossilgrey Starwhite

matt

Techgreen matt





# IMAGE 3.C MOVE

- Continental Integrated Li-Ion 48V / 14 Ah (660 Wh\*)
- Range up to 210 km\*\*

Powerful support and enjoyable handling. The Image 3.C Move bridges the gap between comfort and sporty requirements. With a powerful yet quiet Continental Prime motor and an integrated 660 Wh downtube battery. For an extra boost and a wider range. The ideal introduction to e-mobility for anyone looking to experience pure cycling freedom.



Fossilgrey

matt



Mahagonyred matt



Wave

Diamond

Trapezium

ΆV

63

CITY

# AGATTU 4





100% comfort. 100% integration. 100% fun.

The AGATTU 4 isn't our high-flier from 0 to 100 for no reason. New in the Kalkhoff range for 2020, it marks the upper entry level into the integrated e-comfort segment - and not only in the heaviest of traffic. The low-entry e-bike feels extremely comfortable even outside the city limits thanks to well thought out details and scores points thanks to its effortless feel and constant tailwind thanks to e-assistance. Ensuring that you remain composed and, most importantly, stress-free on the planet's cycle paths, guaranteeing that holiday feeling in the saddle day in, day out.





### AGATTU 4.B EXCITE

- Bosch PowerTube Li-Ion 36 V / 13,4 Ah (500 Wh\*)
- Range up to 140 km\*\*

The city e-bike that ignores the city limits. The Agattu 4.B Excite maintains a perfect balance between comfort and integration. Includes a Bosch Active Line Plus motor with 500 Wh Battery, low-maintenance Gates belt drive and deep step-through. For especially effortless and carefree cycling.





Diamondblack

matt

Starwhite glossy



 Values in watt-hours are approximate
At the lowest assistance level, under optimum conditions and with a fully charged battery of the highest capacity and in mint condition.

- \* Values in watt-hours are approximate
- \*\* At the lowest assistance level, under optimum conditions and with a fully charged battery of the highest capacity and in mint condition.





# AGATTU 4.B PERFORMANCE

- Bosch PowerTube Li-Ion 36 V / 13,4 Ah (500 Wh\*)
- Range up to 120 km\*\*

The city e-bike that recognises no city limits. The Agattu 4.B Performance offers the perfect balance between sporty comfort and integration. It includes a powerful Bosch Performance Line motor with a 500 Wh battery, low-maintenance Gates belt drive and Shimano 5-speed e-bike gear hub. A city bike that doesn't break a sweat going uphill.



# AGATTU 4.B ADVANCE

- Bosch PowerTube Li-Ion 36 V / 13,4 Ah (500 Wh\*)
- Range up to 140 km\*\*

For the perfect balance between comfort and integration. Thanks to Advance equipment, the new Agattu 4.B Advance is excellent value for money. With a Bosch Active Line Plus motor with 500 Wh battery, Schwalbe Energizer Active Plus tyres with puncture protection and a deep step-through. For especially effortless and carefree cycling – in the city and outside it as well.



# AGATTU 4.B MOVE

- Bosch PowerTube Li-Ion 36 V / 13,4 Ah (500 Wh\*)
- Range up to 140 km\*\*

The new entry point to the e-comfort segment. The Agattu 4.B Move features a perfectly integrated Bosch Active Line Plus motor with 500 Wh battery and a deep step-through. For cycling that is particularly comfortable, safe and – above all – carefree.

BOSCH ActiveLinePlus



Diamondblack matt

Starwhite

glossy



Diamondblack Pecanbrown matt glossy

BOSCH

ActiveLinePlus







66

CITY

# AGATTU 3





Leave the stress behind you and enjoy the freedom of a bike ride! When it comes to effortless and comfortable cycling in the city, no other e-bike comes close to the AGATTU 3. A stable aluminium frame with low and wide crossbar, as well as low and central centre of gravity make every cycling adventure a pleasure. The comfortable geometry makes for particularly relaxed seats. And the many accessory options from Move to Excite ensure excellent and, above all, individual handling. In a nutshell: The Agattu 3 is the perfect bike for anyone who wants to get out and about with confidence, minimal maintenance and, above all, flexibility.

 Values in watt-hours are approximate
At the lowest assistance level, under optimum conditions and with a fully charged battery of the highest capacity and in mint condition.





# AGATTU 3.B XXL

- Bosch PowerPack Li-Ion 36 V / 13,4 Ah (500 Wh\*)
- Range up to 140 km\*\*

Effortless, comfortable yet powerful. You can always rely on the Agattu 3.B XXL. It can support a maximum total weight of 170 kg and is particularly comfortable thanks to the sensitive Bosch Active Line Plus drive and the deep and wide step-through. Includes puncture-proof Schwalbe Energizer Active Plus tyres.



# AGATTU 3.S XXL

- Comfort Li-Ion 36 V / 17,25 Ah (621 Wh\*)
- Range up to 230 km\*\*

The ideal bike for taller or larger riders. The Agattu 3.S XXL boasts the comfortable but nonetheless powerful Shimano E6100 drive and low and wide step-through access for any urban cycling adventure. The perfect pedelec for commutes and leisure cycling alike, suitable for up to 170 kg.



matt



matt









matt



glossy

Smokesilver D matt



Comfort

AGATTU 3

CITY





# AGATTU 3.B EXCITE

- Bosch PowerPack Li-Ion 36 V / 13,4 Ah (500 Wh\*)
- Range up to 140 km\*\*

Carefree, effortless and particularly comfortable. Thanks to its top equipment and high-quality components, the Agattu 3.B Excite is the exclusive low-entry e-bike for the city. With a powerful Bosch Active Line Plus motor, low-maintenance Gates belt drive and Shimano Nexus 8-speed hub gears.



# AGATTU 3.S EXCITE

- Comfort Li-Ion 36 V / 17,25 Ah (621 Wh\*)
- Range up to 230 km\*\*

Carefree, effortless and particularly comfortable. Thanks to its top equipment and high-quality components, the Agattu 3.S Excite is the exclusive low-entry e-bike for the city. With a light yet powerful Shimano E6100 motor, long-lasting 621 Wh battery, low-maintenance Gates belt drive and Shimano Nexus 8-speed hub gears.



# AGATTU 3.B ADVANCE

- Bosch PowerPack Li-Ion 36 V / 13,4 Ah (500 Wh\*)
- Range up to 140 km\*\*

The Agattu 3.B Advance is the low-entry e-bike for anyone who puts comfort ahead of everything else – and all at excellent value for money. With a quiet Bosch Active Line Plus drive, low-maintenance Shimano Nexus 8-speed hub gears and hydraulic Magura HS11 rim brakes.



Pecanbrown

glossy

Diamondblack matt





Smokesilver

Comfort

BOSCH ActiveLinePlus



Smokesilver matt



72

Values in watt-hours are approximate \*\* At the lowest assistance level, under optimum conditions and with a fully charged battery of the highest capacity and in mint condition.





# AGATTU 3.S ADVANCE

- Comfort Li-Ion 36 V / 17,25 Ah (621 Wh\*)
- Range up to 230 km\*\*

The Agattu 3.S Advance is the low-entry e-bike for anyone who puts comfort ahead of everything else and all at excellent value for money. With a light yet powerful Shimano E6100 drive, long-lasting 621 Wh battery and low-maintenance Shimano Nexus 8-speed hub gears.



# AGATTU 3.B MOVE

- Bosch PowerPack Li-Ion 36V / 13,4 Ah (500 Wh\*), 11 Ah (400 Wh\*)
- Range up to 150 km\*\*

Getting on and off is effortless, combined with a comfortable seat and responsive handling. The Agattu 3.B Move is the reliable and low-maintenance low-entry e-bike for maximum freedom in the city. Equipped with a quiet Bosch Active Line drive. Choose between a 400 Wh or 500 Wh battery.



# AGATTU 3.S MOVE

- Comfort Li-Ion 36 V / 17,25 Ah (621 Wh\*), 11,6 Ah (418 Wh\*)
- Range up to 230 km\*\*

Getting on and off is effortless, combined with a comfortable seat and responsive handling. The Agattu 3.S Move is the reliable and low-maintenance low-entry e-bike for maximum freedom in the city. Equipped with a particularly quiet Shimano E5000 drive with 621 Wh battery. So your everyday cycling is even more comfortable.



matt





matt





BOSCH

ActiveLine

















# E-URBAN

So easy. So relaxed. So street smart. Kalkhoff urban e-bikes are our design statement for the mobility of the future – and perfect for ensuring that you look the part on the urban runways. Their pedal assistance and compact ergonomics allow you to glide past any traffic jam with a smile on your face. And whenever you want to stop, the stylishly streamlined look means you'll cut a fine figure when you are stationary, whether it be at the next traffic lights or in a bike café. At the same time, you are contributing to greater sustainability and a better quality of life within our cities. Kalkhoff urban e-bikes are a thrill for anyone who loves and embraces the dynamic side of life.

URBAN

# BERLEEN 5





Smart, beautiful and fantastically light. The Berleen 5 is the electrifying eye-catcher for urban runways. Stairs, curbs and obstacles of all kinds become less terrifying with this bike. The reduced, cool contours are state-of-the-art in terms of e-bike integration. And its accessories and connectivity are ideally tailored to the modern urban lifestyle. In short: the perfect bike for anyone looking for style, dynamics, simple handling and low weight.



Scores a "Very Good" in a comparison between urban bikes costing up to €3000



reddot award 2018 winner bicycle design

 Values in watt-hours are approximate
At the lowest assistance level, under optimum conditions and with a fully charged battery of the highest capacity and in mint condition.





# BERLEEN 5.G ADVANCE

- Groove Next Li-Ion, 252 Wh\* / 7 Ah (252 Wh\*)
- Range up to 60 km\*\*

Streamlined contours, fully-integrated design, but also capable of handling rain and luggage. The Berleen 5.G Advance is our flagship urban e-bike. With GrooveNext drive and forged handlebars/stem unit with integrated headlight. The perfect choice for all bike enthusiasts looking for a pedelec with a twist.



# BERLEEN 5.G MOVE

- Groove Next Li-Ion, 252 Wh\* / 7 Ah (252 Wh\*)
- Range up to 60 km\*\*

Individual, stylish, environmentally friendly. The Berleen 5.G Move is the stylish introduction to the urban mobility of the future. Streamlined contours, elegant urban frame, integrated battery – and a pannier rack making it perfect for everyday use. The perfect bike for anyone looking for style, dynamic, easy handling and low weight.

#### GROOVE NEHT









